

RESEARCH PAPER

Outlanders in an Unusual Habitat: *Holothuria mammata* (Grube, 1840) Behaviour On Seagrass Meadows from Ria Formosa (S Portugal)

Andjin Siegenthaler^{1,2}, Fernando Cánovas¹, Mercedes González-Wangüemert^{1,*}

¹Universidade do Algarve, Centro de Ciencias do Mar (CCMAR), Building 7, Campus de Gambelas, P-8005-139 Faro, Portugal.

* Corresponding Author: Tel.: +351.289 800900; Fax: +351.289 818353; E-mail: mwanguemert@ualg.pt

Received 22 June 2016 Accepted 01 March 2017

Abstract

Holothuria mammata is one of the new target species from the Mediterranean and Atlantic. Usually, it inhabits rocky bottoms, staying in crevices and holes during the day and leaving them in the night for feeding on sandy bottoms. However, it can be found in unusual habitats such as seagrass with diurnal and nocturnal feeding. This study provides information for the first time on the behaviour, density and small scale distribution of H. mammata in a seagrass habitat from Ria Formosa (S Portugal). To reach these aims, a mark/recapture methodology was used. Abundance was estimated through R statistical software v.2.15.3 (package "Rcapture"). The minimum area method was applied in GRASS GIS v.6.4.2 for home range. Size distribution was estimated applying a Shapiro-Wilk test. Rayleigh test for randomness was applied to study the directionality of movements. A circular one-way ANOVA was used to test for differences in movement direction. Capture probability was higher on seagrass than sand and the total length of the individuals ranged from 13 to 25 cm. Movement speed was between 4.7 and 14.7 m day⁻¹. Movements were not directional. H. mammata differs in its behaviour from the related Holothuria arguinensis occurring in the same habitat.

Keywords: Sea cucumbers, behaviour, unusual habitat, movement, population dynamics.

Introduction

Catches of sea cucumbers from Mediterranean Sea and NE Atlantic Ocean have been increased recently due to overexploitation of species inhabiting the Pacific and Indian oceans (González-Wangüemert, Aydin, & Conand, 2014; González-Wangüemert, Valente, & Aydin, 2015). Mainly, six species are caught in this geographical area (González-Wangüemert, Valente, Henriques, Domínguez-Godino, & Serrão, 2016): Holothuria polii (Delle Chiaje, 1824), Holothuria tubulosa (Gmelin, 1791). Holothuria mammata (Grube, 1840). Holothuria arguinensis (Koehler & Vaney, 1906), Holothuria sanctori (Delle Chiaje, 1823) and Holothuria forskali (Delle Chiaje, 1823). The market of sea cucumbers in European countries exporting to Asia is becoming more important each day (Aydın, Sevgili, Tufan, Emre, & Köse, 2011). In Spain, 6 companies are already exporting sea cucumbers to China, some of them with important profits around 1millions \$ US (González-Wangüemert, & Domínguez-Godino, 2016; González-Wangüemert et al., 2016). In Portugal, three companies are commercialising several sea cucumbers species including, H. arguinensis, H. sanctori, H. forskali and H. mammata. They offer supply ability among 2.000-50.000 kg/month and prices ranging from 70 to 350 euro/kg (González-Wangüemert, & Domínguez-Godino, 2016; González-Wangüemert et al., 2016). However, there is not legislation for fishing these new target species in European countries, therefore it is difficult to get official records of catches and prices (González-Wangüemert, & Domínguez-Godino, 2016).

In the last three years, the sea cucumber fishery in Turkey has also increased rapidly, with 555 tons in 2011 (80% H. polii and 20% H. tubulosa plus H. mammata) (González-Wangüemert et al., 2014). Sea cucumbers are fished by hookah, and a single diver catches around 2.000-3.000 individuals per day (Aydin, 2008). The current Turkish fleet (120 vessels) could collect around 720,000 sea cucumbers per day (González-Wangüemert et al., 2014). As a consequence, some signals of over-exploitation have been already detected, such as lost of the largest and heaviest individuals and a lower genetic diversity on the exploited populations (González-Wangüemert et al., 2015; González-Wangüemert, & Domínguez-Godino, 2016). This decrease on holothurian abundance could further lead to changes in nutrient recycling, bioturbation, habitat structuring and the

²Salford University, Salford, United Kingdom.

food web (Francour, 1997; Uthicke, 1999, 2001a, 2001b; Bruckner, Johnson, & Field, 2003).

Holothuria mammata is distributed throughout the Mediterranean and NE Atlantic, including the continental Atlantic coast of Portugal and the Macaronesian Islands of the Azores, Madeira and Canary Islands (Borrero-Pérez, Gómez-Zurita, Wangüemert, Marcos, & Pérez-Ruzafa, 2010). It is one of the new target species for fisheries (González-Wangüemert et al., 2016). Despite the important role of these sea cucumbers species in the marine ecosystem and their commercial interest, scarce information has been published on its ecology, behaviour, biology and population dynamics. Holothuria mammata is a species with high affinity to rocky bottoms and shows mainly nocturnal activity, spending the light hours into crevices and leaving its diurnal refuge during the night for feeding (Borrero-Pérez et al., 2010; Navarro, García-Sanz, & Tuya, 2013a). However, this species can be also found in seagrass-sandy habitats at low densities in some areas of the Mediterranean and confined coastal lagoons from the southern Atlantic Ocean (González-Wangüemert, & Borrero-Pérez, 2012; González-Wangüemert et al., 2016).

This study aims to provide data on the population parameters (density, length, weight, spatial distribution), and behaviour characteristics of *H. mammata* in the Ria Formosa National Park (S Portugal), an unusual distribution area characterized by seagrass communities mixed with sandy bottoms (González-Wangüemert, & Borrero-Pérez, 2012; González-Wangüemert, Braga, Silva, Valente, Rodrigues, & Serrao, 2013; Siegenthaler, Cánovas, & González-Wangüemert, 2015). This information will be of value for future management of sea cucumber stocks in the Ria Formosa National Park.

Materials and Methods

Study Area

This study was carried out in a 50 x 60 meter area in the intertidal zone of the Ria Formosa (Figure 1). The Ria Formosa National Park (10.000 ha) is a tidal lagoon extending for 55 km along the south coast of Portugal. It consists of tidal flats and salt marches which are protected by a belt of dunes (Sprung, 1994). Ria Formosa harbours sandy, muddy and seagrass habitats with Zostera noltii, in the intertidal area and Zostera marina and Cymodocea nodosa in the subtidal zone (Malaquias, & Sprung, 2005). Seaweed communities consist mainly of Ulva spp. and Enteromorpha spp (Asmus, Sprung, & Asmus, 2000). Average depth is 3-4 m (channels are up to 20 m) with a tidal amplitude between 1.30 and 2.80 m (Sprung, 2001; Malaquias, & Sprung, 2005). The study area located along the coast, covered the stripe from the high shore level to the end of the intertidal zone. It consists of a sandy habitat (44.5 % coverage) and a seagrass habitat (35.6 % coverage). More details about the study area can be found in Siegenthaler et al. (2015).

Experimental Design

Holothurian abundance and distribution were assessed by means of a mark/recapture study performed at the beginning (period 1) and end (period 2) of April 2013. Captures and recaptures were made during periods of aerial exposure for 10 consecutive low tides per period. Tidal height at low tide was between 0.57 and 0.70 m during the first period and 0.36 and 0.60 m during the second one (source Instituto Hidrográfico). The whole study area was searched during each period of exposure (between 2

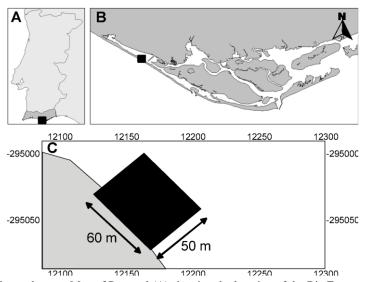


Figure 1. Location of the study area. Map of Portugal (A) showing the location of the Ria Formosa (B) and the study area (C). Projection: EPSG:3763 – ETRS89 / Portugal TM06.

hours before low tide and 1 hour after it) and all holothurians found were marked in situ by means of scratching a code on their dorsal side (Reichenbach, 1999; Mercier, Battaglene, & Hamel, 2000; Navarro, García-Sanz, Barrio, & Tuya, 2013b; Siegenthaler et al., 2015) and released them at the same spot where captured. Although stress caused by marking and handling could result in increased initial activity (Shiell, 2006), scratching is considered as less invasive than other tagging methods (Conand, 1990; Kirshenbaum, Feindel, & Chen, 2006; Navarro, García-Sanz, & Tuya, 2014; Purcell, Agudo, & Gossuin, 2008; Schiell, 2006) and does not result in major behavioural changes (Mercier et al., 2000). Relative position (see Siegenthaler et al. (2015) for the methodology used), total length (by means of metric tape), time and type of substrate were recorded for each sea cucumber sampled. Temperature, salinity and weather information for the duration of the study can be also found in Siegenthaler et al. (2015).

Data Analyses

Abundance was estimated from the markrecapture data by the use of Poisson regressions performed with the R statistical software v.2.15.3 package "Rcapture" (Baillargeon, & Rivest, 2012). Models for a closed population were used, considering the short duration of study and the low motility of the animals (Baillargeon, & Rivest, 2007). Models were fitted by using a combination of minimizing Akaike information criteria and standard a capture history consisting absence/presence data. Profile likelihood confidence intervals based on log-linear distribution with the closest fit, were then used to estimate density (Baillargeon, & Rivest, 2007). The minimum area method (Worton, 1987) was applied in GRASS GIS v.6.4.2 (Neteler, Bowman, Landa, & Metz, 2012) for the calculation of the home range area of specimens that were recaptured for a minimum of 4 times. Quantum GIS v.1.8.0 (Quantum GIS Development Team, 2009) was used for the visualisation of the

home ranges and distribution of *H. mammata*. Habitat preferences were described by using substrate information, which was collected during sampling (only one animal was recaptured at more than 1 type of habitat, in this case the most occurring substrate was chosen). A binominal test was used to check for equal distribution. Size distribution was estimated from all captured individuals, applying a Shapiro-Wilk test for normality. Median movement speed was calculated per individual and per period, which was assumed to be more representative than mean movement speed, due to infrequent movements over longer distances (Navarro et al., 2013b, 2014; Siegenthaler et al., 2015). Recapture probability was low (see the results section for details), limiting therefore the number of movements recorded. It was not possible to constrain the analysis to movements between consecutive tides (Siegenthaler et al., 2015), so all movements recorded within a period were used. Student's t-test was used looking for differences in movement speed between periods. The R statistical software v.2.15.3 package "circular" (Lund, & Agostinelli, 2013) allowed to manage the angular data of the specimens' movement directions. Rayleigh test for randomness was applied to study the directionality of the movements. The dataset included all time intervals and it was independent on the number of recaptures. A circular one-way ANOVA was used to test for differences in movement direction between habitats.

Results

Abundance and Length

A total of 30 individuals of *H. mammata* were captured during this study; 20 during the first period and 15 during the second one, being five specimens caught during both periods. Marking through scratching of *H. mammata*, was difficult due to its dark integument colour, which decreases the contrast of marks (Figure 2). Recapture probabilities were 46.67 % (period 1) and 40.00 % (period 2).



Figure 2. Visibility of marks on H. mammata.

Movement Speed and Direction

Median movement speed varied between 4.7 m day⁻¹ (period 1) and 14.7 m day⁻¹ (period 2) and differed significantly between the two periods (Student's t-test t_8 =2.465, P<0.05). Movement direction was random (Figure 5; Rayleigh test: Z=0.2741, N=18, P=0.262), both during day (Rayleigh test: Z=0.384, N=7, P=0.3692) and night (Rayleigh test: Z=0.382, N=11, P=0.204), without differences between habitats (Circular one-way ANOVA $F_{1,16}$ =0.5949, P=0.4518).

Discussion

This study provides important insight on H. mammata from the Ria Formosa National Park, where its main habitat is an intertidal area characterized by a mixed seagrass meadow and sandy bottom. Its low density (53 to 123 ind. ha⁻¹) agrees with previous data obtained using visual census in the Ria Formosa between November 2012 and February 2013 (González-Wangüemert et al., 2013). This low density of H. mammata in Ria Formosa, linked with the presence of unusual habitats for its survival, limited the number of marked individuals in our study, but allowed us to obtain important insight about ecology, behaviour and population structure of this new target species. The density of *H. mammata* in Ria Formosa is significantly lower than that registered in Gran Canarias close to 1600 ind. ha-1 (Navarro, 2012; Navarro et al., 2013a). This lower density could be due to differences in habitats between the intertidal zone in the Ria Formosa and the fully submerged area in the Canary Islands (Siegenthaler et al., 2015). In the intertidal area of the Ria Formosa, H. mammata is much less abundant than another sea cucumber species belonging to Holothuriidae Holothuria arguinensis, showing densities close to 527-563 ind. ha⁻¹, (Siegenthaler et al., 2015). This fact

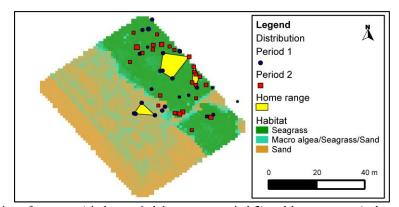


Figure 3. Distribution of captures (circles: period 1; squares: period 2) and home ranges (polygons) of *H. mammata*. Different specimens are indicated with different numbers. Differences in symbol size represent relative differences in sea cucumber length.

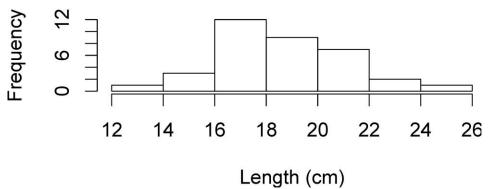


Figure 4. Length distribution of captured H. mammata.

Movement direction (All)

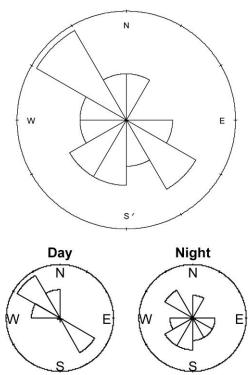


Figure 5. Orientation of *H. mammata*' movements (all) and during day/night. Length of the bars in the rose graphs represent the frequency in which the specimen moved in a certain direction.

could indicate that *H. mammata* is less adapted than H. arguinensis to intertidal lagoons and desiccation periods associated to low tides. In fact, its preferences for complex habitats with rocks and crevices (González-Wangüemert et al., 2014, 2016) are substantially different from the muddy intertidal habitat of the Ria Formosa. However, density estimates should be considered with care (specially in rocky bottoms) due to H. mammata's cryptic nature (Navarro, 2012) and low recapture probability caused by the low readability of the marks. Marking by scratching is a common method used in sea cucumber mark-recapture studies (Reichenbach, 1999; Mercier et al., 2000; Navarro et al., 2013b, 2014; Siegenthaler et al., 2015), being considered less invasive and more effective than other methods such as glued tags, colouring agents, PIT tags and T-bar tags (Conand, 1990; Kirshenbaum et al., 2006; Shiell, 2006; Purcell et al., 2008; Navarro et al., 2014). However, based on our experience with the low readability of scratched marks on H. mammata' integument (previously commented in Methodology section), we suggest the search of other tagging methods for this species.

Holothuria mammata's preference for the seagrass habitat in Ria Formosa, agrees with results also obtained for *H. arguinensis* in the same geographical area, where seagrass could be providing shelter against UV radiation to this last species (González-Wangüemert *et al.*, 2013; Siegenthaler *et al.*, 2015). However, *H. mammata* does not show sheltered behaviour or offshore directionality in its

movements during daytime. *H. mammata* has dark skin and nocturnal feeding (Navarro, 2012; González-Wangüemert *et al.*, 2014), which might protect itself against direct sunlight. Its higher abundance in seagrass could be most likely related to its preference for complex habitats (Navarro, 2012; González-Wangüemert *et al.*, 2014) and higher food availability, although tidal elevation might also play a secondary role which must be assessed in further studies.

Holothuria mammata size ranged from 13 to 25 cm total length in the Ria Formosa, which is comparable to results obtained from populations in Sea (Turkey) (10-28cm, Wangüemert et al., 2014); however, its maximum length was smaller than that (35 cm) registered for H. mammata at Gran Canarias (Navarro, 2012) or 43 cm for the same species in Peniche (W Portugal) (Henriques, 2015; González-Wangüemert et al., 2016). The low maximum length reached for this species in our study area might be a concern for future exploitation of this species in the Ria Formosa, since fishing pressure might reduce the largest size classes even more (Cariglia, Wilson, Graham, Fisher, Robinson, Aumeeruddy, Quatre, & Polunin, 2013; Purcell, Mercier, Conand, Hamel, Toral-Granda, Lovatelli, & Uthicke, 2013; González-Wangüemert et al., 2014, 2015). However, more studies assessing the stock status in this area must be performed to confirm this trend.

Animal movements are very useful for the

management of sea cucumber stocks, for example sizing of not-take zones or the implementation of population surveys (Purcell, & Kirby, 2006; Shiell, & 2008). Holothuria mammata comparable movement speed to other related temperate sea cucumbers such as H. arguinensis (10 m day-1, Siegenthaler et al., 2015) and H. sanctori (11 m day⁻¹, Navarro et al., 2013a). The movement speed of these temperate species is much faster than those from tropical species such as Actinopyga mauritiana (3 m day⁻¹, Graham, & Battaglene, 2004), Apostichopus japonicus (2 m day⁻¹, YSFRI, 1991), H. fuscogilva (2 m day⁻¹, Reichenbach, 1999), H. scabra (1.3 m day⁻¹, Purcell, & Kirby, 2006) and Parastichopus californicus (3.95 m day⁻¹, Da Silva, Cameron, & Fankboner, 1986). It should be stressed that mark/recapture methods use an approximation to the real movement which might lead to errors especially over longer time intervals. Movement speed could also be influenced by behavioural effects of marking (Graham, & Battaglene, 2004; Purcell, & Kirby, 2006; Navarro et al., 2013a, 2014). Nevertheless, due to this wider mobility, temperate sea cucumbers might require different management strategies than tropical species.

Coastal lagoons such as Ria Formosa, can act as hotspots and sources of genetic diversity (Rodrigues, Valente, & González-Wanguemert, 2015; Vergara-Chen, Rodrigues, & González-Wangüemert, 2015). Furthermore, these ecosystems harbour important habitats such as seagrass meadows (Siegenthaler et al., 2015) which are declining across the coast in Portugal over the last 20 years (Duarte, 2002; Orth et al., 2006; Cunha, Assis, & Serrão, 2013). A comparison between the results of this study and previous publications on H. arguinensis from Ria Formosa (González-Wangüemert et al., 2013; Siegenthaler et al., 2015), stresses that very related species can show differences in abundance, density and behaviour in the same ecosystem. Therefore, they might require different management strategies for restocking actions or aquaculture development (Sale et al., 2005; Purcell, & Kirby, 2006; Siegenthaler *et al.*, 2015).

Acknowledgements

This project would not have been possible without the determined assistance of many volunteers, our special thanks to all of them. This research was supported **CUMFISH** by (PTDC/MAR/119363/2010;http://www.ccmar.ualg.pt/ **CUMARSUR** cumfish/) and (PTDC/MAR-BIO/5948/2014) projects funded by Fundação para Ciência e Tecnologia (FCT, Portugal). F. Cánovas and M. González-Wangüemert were supported by post-doctoral fellowships from FCT (references SRFH/BPD/38665/2007 and SFRH/BPD/70689 /2010, respectively), nowadays M. González-Wangüemert is funded by FCT Investigator Programme-Career Development (IF/00998/2014). A. Siegenthaler was supported by the Erasmus Mundus scholarship for marine conservation and biodiversity (2011-2013).

References

- Asmus, R., Sprung, M., & Asmus, H. (2000). Nutrient fluxes in intertidal communities of a South European lagoon (Ria Formosa) similarities and differences with a northern Wadden Sea bay (Sylt-Rømø Bay). *Hydrobiologia*, 436, 217-235. http://dx.doi.org/10.1023/A:1026542621512
- Aydin, M. (2008). The commercial sea cucumber fishery in Turkey. SPC Beche-de-Mer Information Bulletin, 28, 40-41.
- Aydın, M., Sevgili, H., Tufan, B., Emre, Y., & Köse, S. (2011). Proximate composition and fatty acid profile of three different fresh and dried commercial sea cucumbers from Turkey. *International Journal of Food Sciences and Technology*, 46, 500-508. http://dx.doi.org/10.1111/j.1365-2621.2010.02512.x
- Baillargeon, S. & Rivest, L.P. (2007). Rcapture: loglinear models for capture-recapture in R. *Journal of Statistical Software*, 19, 1-31.
- Baillargeon, S., & Rivest, L. P. (2012). Rcapture: Loglinear Models for Capture-Recapture Experiments. http://cran.r project.org/web/packages/Rcapture/Rcapture.pdf.
- Borrero-Pérez, G.H., Gómez-Zurita, J., Wangüemert, M., Marcos, C., & Pérez-Ruzafa, A. (2010). Molecular systematics of the genus Holothuria in the Mediterranean and Northeastern Atlantic and a molecular clock for the diversification of the Holothuriidae (Echinodermata: Holothuroidea). Molecular Phylogenetics and Evolution, 57, 899-906. http://dx.doi.org/10.1016/j.ympev.2010.08.019.
- Bruckner, A.W., Johnson, K.A., & Field, J.D. (2003). Conservation strategies for sea cucumbers: Can a CITES Appendix II listing promote sustainable international trade. SPC Beche-de-mer Information Bulletin, 18, 24-33.
- Cariglia, N., Wilson, S.K., Graham, N.A.J., Fisher, R., Robinson, J., Aumeeruddy, R., Quatre, R., & Polunin, N.V.C. (2013). Sea cucumbers in the Seychelles: effects of marine protected areas on high-value species. *Aquatic Conservation*, 23, 418-428. http://dx.doi.org/10.1002/aqc.2316.
- Conand, C. (1990). The fishery resources of Pacific island countries: Holothurians. Rome: FAO Fisheries Technical Papers, FAO,
- Cunha, A.H., Assis, J.F., & Serrão, E.A. (2013). Seagrasses in Portugal: A most endangered marine habitat. *Aquatic Botany*, 104, 193-203. http://dx.doi.org/10.1016/j.aquabot.2011.08.007
- Da Silva, J., Cameron, J.L., & Fankboner, P.V. (1986). Movement and orientation patterns in the commercial sea cucumber *Parastichopus californicus* (Stimpson) (*Holothuroidea: Aspidochirotida*). *Marine Behaviour* and *Physiology*, 12, 133-147. http://dx.doi.org/10.1080/10236248609378640.
- Duarte, C.M. (2002). The future of seagrass meadows. *Environmental Conservation*, 29, 192-206. http://dx.doi.org/10.1017/S0376892902000127.
- Francour, P. (1997). Predation on holothurians: a literature review. *Invertebrate Biology*, 116, 52-60.

- http://dx.doi.org/10.2307/3226924.
- González-Wangüemert, M., Aydin, M., & Conand, C. (2014). Assessment of sea cucumber populations from the Aegean Sea (Turkey): First insights to sustainable management of new fisheries. Ocean and Coastal Management, 92, 87-94.
 - http://dx.doi.org/10.1016/j.ocecoaman.2014.02.014.
- González-Wangüemert, M., & Borrero-Pérez, G. (2012). A new record of *Holothuria arguinensis* colonizing the Mediterranean Sea. *Marine Biodiversity Records*, 5, 1-4. http://dx.doi.org/10.1017/S1755267212000887.
- González-Wangüemert, M., Braga, T., Silva, M., Valente, S., Rodrigues, F., & Serrao, E. (2013). Volunteer programme assesses the *Holothuria arguinensis* populations in Ria Formosa (southern Portugal). SPC Beche-de-Mer Information Bulletin, 33, 44-48.
- González-Wangüemert, M., Valente, S., & Aydin, M. (2015). Effects of fishery protection on biometry and genetic structure of two target sea cucumber species from the Mediterranean Sea. *Hydrobiologia*, 743, 65-74. http://dx.doi.org/10.1007/s10750-014-2006-2.
- González-Wangüemert, M., Valente, S., Henriques, F., Domínguez-Godino, J.A., & Serrão, E.A. (2016). Setting preliminary biometric baselines for new target sea cucumbers species of the NE Atlantic and Mediterranean fisheries. Fisheries Research, 179, 57-66. http://dx.doi.org/10.1016/j.fishres.2016.02.008.
- González-Wangüemert, M., & Domínguez-Godino, J. (2016) Sea cucumbers as new marine resource in Europe. Frontiers in Marine Science. http://dx.doi.org/10.3389/conf.FMARS.2016.04.0011 2
- Graham, J.C.H., & Battaglene, S.C. (2004). Periodic movement and sheltering behaviour of Actinopyga mauritiana (Holothuroidea: Aspidochirotidae) in Solomon Islands. SPC Beche-de-Mer Information Bulletin, 19, 23-31.
- Henriques, F.F. (2015). Genetic connectivity patterns in Holothuria mammata considering different spatial scales. (Unpublished master's thesis dissertation). Universidade do Algarve, Faro, Portugal.
- Kirshenbaum, S., Feindel, S., & Chen, Y. (2006). A study of tagging methods for the sea cucumber *Cucumaria frondosa* in the waters off Maine. *Fishery Bulletin*, 104, 299-302.
- Lund, U., & Agostinelli, C. (2013). Package 'circular'. http://cran.rroject.org/web/packages/circular/circular.pdf.
- Malaquias, M.A.E., & Sprung, M.J. (2005). Population biology of the cephalaspidean mollusc *Haminoea* orbygniana in a temperate coastal lagoon (Ria Formosa, Portugal). *Estuarine, Coastal and Shelf* Science, 63, 177-185. http://dx.doi.org/ 10.1016/j.ecss.2004.11.005.
- Mercier, A., Battaglene, S.C., & Hamel, J. (2000). Periodic movement, recruitment and size-related distribution of the sea cucumber *Holothuria scabra* in Solomon Islands. *Hydrobiologia*, 440, 81-100. http://dx.doi.org/10.1023/A:1004121818691
- Navarro, P. (2012). Biología y ecología de las holoturias [Echinodermata: Holothuroidea] de la isla de Gran Canaria (Atlántico Centro-Oriental). (Unpublished thesis dissertation). Universidad De Las Palmas De Gran Canaria, Canary Islands, Spain.
- Navarro, P.G., García-Sanz, S., & Tuya, F. (2013a).

 Patrones de abundancia y talla de *Holothuria sanctori*, *Holothuria mammata* y *Holothuria arguinensis*

- (Echinodermata: Holoturoidea) en la isla de Gran Canaria, Atlántico oriental. Revista de Biología Marina y Oceanografia, 48, 273-284.
- Navarro, P.G., García-Sanz, S., Barrio, J.M., & Tuya, F. (2013b). Feeding and movement patterns of the sea cucumber *Holothuria sanctori*. *Marine Biology*, 160, 2957-2966. http://dx.doi.org/10.1007/s00227-013-2286-5.
- Navarro, P.G., García-Sanz, S., & Tuya, F. (2014). Contrasting displacement of the sea cucumber Holothuria arguinensis between adjacent nearshore habitats. Journal of Experimental Marine Biologu and Ecology, 453, 123-130.
- http://dx.doi.org/10.1016/j.jembe.2014.01.008.

 Neteler, M., Bowman, M.H., Landa, M., & Metz, M. (2012). GRASS GIS: A multi-purpose open source GIS. Environmental Modelling Software, 31, 124-130.
- Orth, R.J., Carruthers, T.J.B., Dennison, W.C., Duarte, C.M., Fourqurean, J.W., Heck, K.L., Hughes, A.R., Kendrick, G.A., Kenworthy, W.J., Olyarnik, S., Short, F.T., Waycott, M., & Williams, S.L. (2006). A Global Crisis for Seagrass Ecosystems. *Bioscience*, 56, 987-996. http://dx.doi.org/10.1641/0006-3568.
- Purcell, S.W., Agudo, N.S., & Gossuin, H. (2008). Poor retention of passive induced transponder (PIT) tags for mark-recapture studies on tropical sea cucumbers. SPC Beche-de-Mer Information Bulletin, 28, 53-55.
- Purcell, S.W., & Kirby, D.S. (2006). Restocking the sea cucumber *Holothuria scabra*: Sizing no-take zones through individual-based movement modelling. *Fisheries Research*, 80, 53-61.
- Purcell, S.W., Mercier, A., Conand, C., Hamel, J.-F., Toral-Granda, M.V., Lovatelli, A., & Uthicke, S. (2013). Sea cucumber fisheries: global analysis of stocks, management measures and drivers of overfishing. *Fish and Fisheries*, 14, 34-59. http://dx.doi.org/10.1111/j.1467-2979.2011.
- Reichenbach, N. (1999). Ecology and fishery biology of Holothuria fuscogilva (Echinodermata: Holothuroidea) in the Maldives, Indian Ocean. Bulletin of Marine Science, 64, 103-114.
- Rodrigues, F., Valente, S., & González-Wanguemert, M. (2015). Genetic diversity across geographical scales in marine coastal ecosystems: *Holothuria arguinensis* a model species. *Journal of Experimental Marine Biology and Ecology*, 463, 158-167. http://dx.doi.org/10.1016/j.jembe.2014.12.006
- Sale, P.F., Cowen, R.K., Danilowicz, B.S., Jones, G.P., Kritzer, J.P., Lindeman, K.C., Planes, S., Polunin, N.V.C., Russ, G.R., Sadovy, Y.J., & Steneck, R.S. (2005). Critical science gaps impede use of no-take fishery reserves. *Trends in Ecology and Evolution*, 20, 74-80.
- Shiell, G.R. (2006). Effect of invasive tagging on the activity of *Holothuria whitmaei* [Echinodermata: Holothuroidea]: A suitable mark-recapture method for short-term field studies of holothurian behaviour. Marine and Freshwater Behavior and Physiology, 39, 153-162.
- Shiell, G.R., & Knott, B. (2008). Diurnal observations of sheltering behaviour in the coral reef sea cucumber *Holothuria whitmaei*. *Fisheries Research*, 91, 112-117. http://dx.doi.org/10.1016/j.fishres.2007.12.010.
- Siegenthaler, A., Cánovas, F., & González-Wangüemert, M. (2015). Spatial distribution patterns and movements of Holothuria arguinensis in the Ria Formosa (Portugal). Journal of Sea Research, 102, 33-40.

- http://dx.doi.org/10.1016/j.seares.2015.04.003
- Sprung, M. (1994). Macrobenthic Secondary Production in the Intertidal Zone of the Ria Formosa - a Lagoon in Southern Portugal. *Estuarine, Coastal and Shelf Science*, 38, 539-558. http://dx.doi.org/10.1006/ecss.1994.1037.
- Sprung, M. (2001). Larval abundance and recruitment of *Carcinus maenas L*. close to its southern geographic limit: a case of match and mismatch. *Hydrobiologia*, 449, 153-158. http://dx.doi.org/10.1023/A:1017565708910.
- Uthicke, S. (1999). Sediment bioturbation and impact of feeding activity of *Holothuria* (*Halodeima*) atra and *Stichopus chloronotus*, two sediment feeding holothurians, at Lizard Island, Great Barrier Reef. *Bulletin of Marine Science*, 64, 129-141.
- Uthicke, S. (2001a). Interactions between sediment-feeders and microalgae on coral reefs: grazing losses versus production enhancement. *Marine Ecology Progress*

- *Series*, 210, 125-138. http://dx.doi.org/10.3354/meps210125.
- Uthicke, S. (2001b). Nutrient regeneration by abundant coral reef holothurians. *Journal of Experimental Marine Biology and Ecology*, 265, 153-170. http://dx.doi.org/10.1016/S0022-0981(01)00329-X
- Vergara-Chen, C., Rodrigues, F., & González-Wangüemert, M. (2015). Population genetics of *Cerastoderma edule* in Ria Formosa (southern Portugal): the challenge of understanding an intraspecific hotspot of genetic diversity. *Journal of Marine Biology Association U.K*, 95, 371-379. http://dx.doi.org/10.1017/S0025315414001313.
- Worton, B.J. (1987). A review of models of home range for animal movement. *Ecological Modelling*, 38, 277-298.
- Ysfri. (1991). Training manual on breeding and culture of scallop and sea cucumber in China Part II. Quingdao: Fisheries Research Institute.